
# medisana

### **GB** Instruction manual **Heated Underblanket King Size HU 676**

Device and controls



 Power LED 2 Slider control

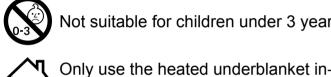
### Explanation of symbols



Do not use the heated underblanket when it is folded!



Do not puncture the heated under-



Not suitable for children under 3 years!



The heated underblanket can be cleaned in a gentle wash cycle at max. 30°C!



Do not bleach!

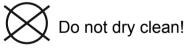
doors!



Do not dry the heated underblanket in



Do not iron the heated underblanket!





# **IMPORTANT!**

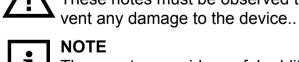
Non-observance of these instructions can result in serious injury or damage to the device.



**CAUTION** 

These warning notes must be observed to prevent any injury to the user.

These notes must be observed to pre-



NOTE These notes provide useful additional information on the installation or operation.



## Protection category II

**LOT** LOT number



Manufacturer



Recycling symbols/codes: These are used to provide information about the material and its proper use and recycling. used to provide information about the







### Power supply

- Before connecting the device to your power supply, please ensure that the supply voltage stated on the rating plate is compatible with your mains supply.
- The control switch should not be covered or placed on or below the pad while the unit is in operation.
- Keep the mains lead away from hot surfaces.
- Never carry, pull or turn the heated underblanket by the Never use the device unsupervised. mains lead and do not let the lead get tangled.
- Never touch a device that has fallen into water. Unplug the unit from the mains outlet immediately.
- The controls and leads must not be exposed to any kind of moisture.
- The heated underblanket may only be operated with the control unit (HU 676) supplied.

#### For special people

- This appliance must not be used by persons insensitive to heat and other very vulnerable persons who are unable to react to overheating.
- This appliance can be used by children aged from 8 years You are only permitted to clean the unit. To avoid hazards, and above and persons with reduced physical, sensory or mental capabilities or lack of experience and knowledge if they have been given supervision or instruction concerning use of the appliance in a safe way and understand the hazards involved.
- Children shall not play with the appliance.
- Children below the age of 3 years are not allowed to use this device, because they are not able to react on overheating.
- The heated underblanket must not be used by young children over the age of 3 years, unless the control unit has • If a fault occurs, do not attempt to repair the unit yourself. been adjusted accordingly by its parents or legal guardians and unless the child has been well instructed how to use the control unit properly.
- Should you have any concerns about health issues, consult your doctor before using the device.
- Should you experience persistent pains in the muscles and joints, please inform your doctor. Persistent pains can be a symptom of serious illness.
- If you wear a pacemaker, please be aware that the electromagnetic fields emanating from this electric product may, under certain circumstances, interfere with the functions of your pacemaker. Therefore, ask your doctor and the manufacturer of the pacemaker for advice before The following parts are included: using this product.
- If you experience any pain or discomfort while using the unit, stop using it immediately.
- Do not crease the appliance by placing items on top of it during storage.
- Examine the appliance frequently for signs of wear or contact your dealer without delay. damage. If there are such signs, if the appliance has been misused or does not work, return it to the supplier before switching it on again.
- The appliance can be used by children older than 3 years and younger than 8 years under supervision and with the control always set to minimum temperature value.
- The cable and control unit of the appliance can give rise Spread the blanket out flat on top of the mattress. There are four Disposal to risks of entanglement, strangulation, tripping or treading if not correctly arranged. The user shall make sure that excess ties and electric cords shall be arranged in a safe

### Operating the device

- Carefully check the heated underblanket before each use, position 1. The power LED 1 will light up in green. if you notice wear or damage.
- if the device is not working.
- other spiky or sharp objects to the device.
- hospitals.
- Do not fall asleep while the device is switched on. Pro- setting will follow immediately. longed use of the device at a high setting could lead to skin
- sure that the underblanket will not get caught or crumpled off. Unplug the unit from the mains outlet. together.
- environments (not in the bathroom or similar environments). 180 minutes of continuous use

#### Maintenance and cleaning

- Cleaning and user maintenance shall not be made by children without supervision.
- personnel in order to avoid hazards.
- power cable of the same type.
- Repairs must only be carried out by an authorized specialist **Cleaning and maintenance** dealer or other suitably qualified personnel.
- Let the heated underblanket cool down completely before folding and storing it. Do not fold it too tight.
- on top of it in order to avoid sharp crinkles.

### Scope of supply

Please check first of all that the device is complete and is not damaged in any way. In case of doubt, do not use the it and contact your dealer or your service centre.

- 1 medisana Heated underblanket king size
- 2 Detachable slider controlls
- 1 Instruction manual

If you notice any transport damage during unpacking, please



### WARNING

Please ensure that the polythene packing is kept away from the reach of children! Risk of suffocation!

### Operating

rubber bands sewn onto the heated underblanket. Use these This product must not be disposed of together with bands to tighten the heated underblanket over the corners of the mattress. Make sure that the electric underblanket is firmly strapped to the mattress in both directions and that it will not crease while it is being used. Spread a bedsheet they contain toxic substances, at a municipal or on top of it. This allows the underblanket to release its heat in the best way possible. Check it is in the correct position  $\bigwedge - \bullet \setminus$  disposed of in an environmentally acceptable before going to bed!

Make sure, that the connection cables of the control units **Technical specifications** • Only use the device for its intended use as in the instruction are properly connected to the plugs of the King-size Heated Name and model: underblanket. Plug the unit into the mains outlet and move • If misused, all guarantee rights shall become null and void. the slider control ② of each control unit from position ① to Power supply:

• Do not use if you notice wear, damage or signs of improper After a few minutes you will be able to feel the heated Dimensions approx.: use on the heated underblanket, the switch or the cables or underblanket getting noticeably warmer. If you require a higher temperature setting, move the switch to the next • The heated underblanket may not be operated while folded, positions 2 or 3 or the maximum heat setting, position 4. creased, wrapped in a cover or placed around the mattress. If the heated underblanket gets too hot for you, move the • Neither pierce the blanket with, nor attach safety pins or slider back to position 3, 2 or 1. After a short time, the heated EAN number: underblanket will cool down.

• The device is only for private use and is not to be used in The heated underblanket may cool down after a short period of time. This is normal. The fast re-heating according to the

To switch the unit off, move the switch back to position 0. The Warranty and repair terms • Before using it on an adjustable bed, you must make power LED 1 will go out, indicating that the unit is switched Your statutory warranty rights are not restricted by our

• Do not use the device when wet and only use it in dry heated underblanket will switch off automatically after approx. return the unit, please enclose a copy of your receipt and

To switch it back on again, move the slider switch to position **0** and then back to the desired heat setting.

never repair the device yourself. Contact the customer Unplug the unit from the mains outlet once you have finished using it.

#### Troubleshooting

• If the power supply cable is damaged, it may only be If there is no function at all after switching on the heated replaced by medisana, an authorised dealer or by qualified underblanket (power LED 1) shows no light), please check if the mains plug is correctly plugged in the mains outlet. If this • A damaged power supply cable must be replaced with a is the case, the heated underblanket is defect. Please do not use the heated underblanket and contact the service center.

- Before cleaning the King-size Heated underblanket, unplug it from the mains outlet and let it cool down for at least ten
- Do not store the device with any objects covering or resting The blanket is equipped with two removable control units (HU 676). Unplug the control units from the King-size Heated underblanket by pulling out the respective connection cable from each plug.
  - The King-size Heated underblanket can be cleaned dry 5. Liability for direct or indirect consequential losses caused (with a soft brush) or as described in the instructions on the
  - Never use strong detergents or hard brushes.
  - To dry, lay the King-size Heated underblanket flat on a moisture-absorbent towel or mat.
  - Only use the King-size Heated underblanket again once it medisana. is completely dry.
  - Reconnect the control units to the blanket in the correct Carl-Schurz-Str. 2, 41460 NEUSS, GERMANY
  - You should untangle the cable from time to time.
  - Let the King-size Heated underblanket cool down completely before folding and storing it.
  - Do not fold it too tightly. Ideally, you should store the underblanket folded in its original carton in a clean and dry



domestic waste.



✓ ► All users are obliged to hand in all electrical or electronic devices, regardless of whether or not commercial collection point so that they can be manner. Consult your municipal authority or your dealer for information about disposal.

medisana King-size Heated

underblanket HU 676 220-240V~. 50/60Hz

Power output: 2 x 100 watts

Automatic switch-off: after approx. 180 minutes

160 x 150 cm

Weight approx.: 2.4 kg Operating conditions: Only use in dry rooms according to

this user manual Storage conditions: clean and dry

48906 40155 88 48906 8

In accordance with our policy of continual product improvement, we reserve the right for technical and design changes without notice.

guarantee below. Please contact your dealer or the service Move the switch to position 1 for any continuous use. The centre in case of a claim under the warranty. If you have to state what the defect is.

The following warranty terms apply:

- 1. The warranty period for **medisana** products is one year from date of purchase. In case of a warranty claim, the date of purchase has to be proven by means of the sales receipt or invoice.
- 2. Defects in material or workmanship will be removed free of charge within the warranty period.
- 3. Repairs under warranty do not extend the warranty period either for the unit or for the replacement parts.
- **4.** The following is excluded under the warranty:
- a. All damage which has arisen due to improper treatment, e.g. non-observance of the user instructions

**b.** All damage which is due to repairs or tampering by the

manufacturer to the consumer or during transport to

- customer or unauthorised third parties. **c.** Damage which has arisen during transport from the
- the service centre. **d.** Accessories which are subject to normal wear and
- by the unit are excluded even if the damage to the unit is accepted as a warranty claim.

medisana GmbH